Citizens of the World Kansas City **Executive Director's Report - Dashboard** March 26, 2020

| | Grade | |
|-------|-------|-----|
| Pre-K | 9 | 2% |
| K | 93 | 22% |
| 1st | 67 | 16% |
| 2nd | 72 | 17% |
| 3rd | 66 | 16% |
| 4th | 70 | 16% |
| 6th | 48 | 11% |
| Total | 425 | |

Ethnicity

BAA (42-48%)

C (32-38%)

MR

HL (12-18%)

API

170

154

53

40

8

425

40%

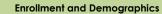
36%

12%

9%

2%

100%



BAA (42-48%)

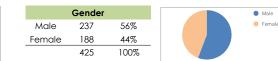
C (32-38%)

HL (12-18%)

MR

API

| | ● к |
|-----|-------|
| 2% | 🛑 1st |
| 22% | 2nd |
| | 🔵 3rd |
| 16% | 🔴 4th |
| 17% | 🔵 6th |
| 16% | |
| 16% | |
| | |



| Economic Status | | | | | |
|-----------------|-----|------|--|--|--|
| Free | 222 | 52% | | | |
| Reduced | 29 | 7% | | | |
| Paying | 174 | 41% | | | |
| Unknown | | 0% | | | |
| | 425 | 100% | | | |

Goal: 50% FRL Currently: 59.1%

| Special Education | | | | | |
|--------------------------|----|-------|--|--|--|
| IEP/504 | 56 | 13.2% | | | |
| | | | | | |
| | | | | | |
| | | | | | |
| English Language Learner | | | | | |
| ELL | 17 | 4.097 | | | |

| Linginari | Language | reamen |
|-----------|----------|--------|
| ELL | 17 | 4.0% |

| Average Daily Attendance 08/12/2019 thru 3/24/2020 | | | | | | | |
|---|-------------------------|------------|--------|--|--|--|--|
| Performance Band # Students % Students | | | | | | | |
| Pre-K | Not Eligible | 9 | 2.1% | | | | |
| Below 82.5 % | No Points | 52 | 12.2% | | | | |
| 82.5% - 85% | Close, No Points | 22 | 5.2% | | | | |
| 85% - 87.5% | 0.25 Points | 21 | 4.9% | | | | |
| 87.5% - 90% | 0.50 Points | 42 | 9.9% | | | | |
| 90% or Higher | Full Points | 279 | 65.6% | | | | |
| | | 425 | 100.0% | | | | |
| 90/90 90/90 Estimat | 296. 397.2 74.52% | | | | | | |
| C | Current 90/90 Rate: | /4.32/0 | | | | | |
| Stude | nts entering CWCKC | after 8/12 | | | | | |
| | Wait List Opened | 16 | | | | | |
| | Moved to area | 0 | | | | | |
| Dissati | issfied w/ Old School | 23 | | | | | |

| Wait List Opened | 16 | |
|-----------------------------|----|--|
| Moved to area | 0 | |
| Dissatissfied w/ Old School | 23 | |
| Late Enrollment | 11 | |
| Pre-K Opened | 9 | |
| Returning to CWCKC | 5 | |
| TOTAL | 64 | |
| | | |

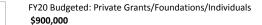
| Transportation | 8 |
|-------------------------|----|
| Family Considerations | 14 |
| Dissatisfied | 13 |
| Waitlist - Other School | 7 |
| Work/Move | 16 |
| Residency Issue | 2 |
| Homeschooling | 1 |
| Developmental Wait | |
| TOTAL | 61 |

Students exiting CWCKC after 8/12

Overall Turnover Rate Throughout the School Year

| As of March | | | | | | | | | | | |
|-------------|---------------------|---------|-------|-------|-----------|-------|-----------|---------|-------|-------|---------|
| | 2019-2020 2018-2019 | | | | 2017-2018 | | 2016-2017 | | | | |
| % In | % Out | % Total | % In | % Out | % Total | % In | % Out | % Total | % In | % Out | % Total |
| 15.2% | 14.5% | 29.7% | 15.5% | 13.7% | 29.2% | 16.4% | 16.8% | 33.2% | 16.1% | 16.1% | 32.2% |

Financial Resources Update-External Fundraising



FY20 Secured Funding: Private Grants/Foundations

\$755,100 Hall, SSKC, Durwood, Anonymous, TIS, Deffenbaugh, Cowden, RA Long, Reynolds Found. Annual Campaign #1

FY20 Funding TBD

\$144,900 Pending: Charter School Growth Fund, Block Foundation, Annual Campaign #2, Sherman Family Foundation

