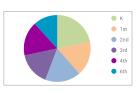
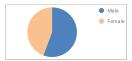
Citizens of the World Kansas City Executive Director's Report - Dashboard January 15, 2020

Enrollment and Demographics

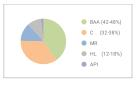
Extended Offers		Grade	
1	Pre-K	8	2%
3	K	92	21%
	1st	71	16%
	2nd	73	17%
	3rd	67	16%
2	4th	70	16%
1	6th	50	12%
Z	Total	431	
438			



	Gender	
Male	240	56%
Female	191	44%
	431	100%



Et	hnicity	
BAA (42-48%)	173	40%
C (32-38%)	152	35%
MR	56	13%
HL (12-18%)	42	10%
API	8	2%
	431	100%







Goal: 50% FRL Currently: 56.1%

Average Daily Attendance
08/12/2019 thru 1/15/2020

	08/12	2/20	019 thru 1/15/2020		
Primary Campu	s (PK-4):	Middle School (6)	
All	92.17	7%	All	91.49	%
Active	92.26	5%	Active 9	91.25	%
90-100%	72.	%	90-100%	71.7	%
80-90%	21.5	%	80-90%	19.6	%
70-80%	5.1	%	70-80%	6.5	%
60-70%	1.4	%	60-70%		%
50-60%		%	50-60%	2.2	%
Below 50%		%	Below 50%		%
TOTAL	100.	%	TOTAL 10	00.	%

Special Education
IEP/504 55 12.8%

English Language Learner
ELL 17 3.9%

Goal: 90% attend 90%

Students entering CWCKC after 8/12

Wait List Opened	16
Moved to area	0
Dissatissfied w/ Old School	17
Late Enrollment	10
Pre-K Opened	9
Returning to CWCKC	5
TOTAL	57

Students exiting CWCKC after 8/12

Transportation	8	
Family Considerations	11	
Dissatisfied	11	
Waitlist - Other School	6	
Work/Move	9	
Residency Issue	2	
Homeschooling	1	
Developmental Wait		
TOTAL	48	

Overall Turnover Rate Throughout the School Year

As of January

	2019-2020 2018-2019 2017-201			2018-2019		2017-2018	3		2016-2017	7	
% In	% Out	% Total	% In	% Out	% Total	% In	% Out	% Total	% In	% Out	% Total
13.5%	11.4%	24.9%	13.7%	11.6%	25.3%	15.5%	15.0%	30.5%	14.5%	13.7%	28.2%

Financial Resources Update-External Fundraising



FY20 Budgeted: Private Grants/Foundations/Individuals **\$900,000**

FY20 Secured Funding: Private Grants/Foundations

\$717,250 Hall, SSKC, Durwood, Anonymous, TIS, Deffenbaugh, Cowden, RA Long, Reynolds Found.

FY20 Funding TBD

\$182,750 Pending: RA Long, Charter School Growth Fund, Health Forward, Annual Campaign

I		